CHRISTIE MYSTIQUE

Automated camera-based alignment software

Auditoriums

CHKISTIE MYSTIQUE

CHKIST

LITE

ESSENTIALS

Casinos, cruise ships & hotels

Enterprise venues & boardrooms

CHKISTIE MYSTIQUE

PRO VENUE

EDITION

Giant screens & dome theaters

Live events & conferences

Museums & cultural attractions

Projection mapping

Rental & staging

Sports venues & theme park rides CHKISTIE" MYSTIQUE LARGE SCALE EXPERIENCE CHKISTIE' NYSTIQUE EDITION PREMIUM EDITION CHRISTIE

CHKISTIE°



Perfectly aligned. Day after day.

Multi-projector arrays, projection mapping and complex screen shapes and surfaces require expert image configuration, alignment, warping and blending - processes that can take hours of painstaking work. Christie® Mystique™ is an automated camerabased alignment and recalibration solution that lets you quickly install, align, calibrate and maintain multi-projector systems.



"Mystique was a great option within (the Vegas Golden Knights) installation. They're able to automatically realign the entire system in between 12 and 15 minutes. They can actually run it before every game to make sure alignment is perfect."

lan Bottiglieri, Director of Project Management, Image Engineering

O1 | Christie Mystique | O2

CHRISTIE OFFERS FIVE EDITIONS OF MYSTIQUE

Christie® offers five editions of Mystique™. Each edition is designed for specific screen types and applications.



Lite Edition

> Simple warping and blending of up to three Christie projectors on flat screens and surfaces. Exclusive to Christie projectors, Mystique Lite is available for download at no additional cost.



Essentials Edition

> Projection stacking, warping and blending on flat screens and surfaces.



Pro Venue Edition

> Projection stacking, warping and blending including easy alignment on flat and cylindrical screens and surfaces such as stages, basketball courts and ice rinks.



Premium Edition

> Projection stacking, warping and blending on large-screen applications which require more than one camera to capture the entire screen. Screens can be flat, curved or custom shaped, including domes and 360-degree screens.



Large Scale Experience Edition

> Projection stacking, warping and blending on large-screen applications which require more than one camera to capture the entire screen. Screens or surfaces can be flat, curved, custom-shaped or domes. Ideal for applications like theme park dark rides, flying attractions, giant screens, dome theaters and 3D projection mapping on buildings, landmarks or objects.

COMPARE **FEATURES**

		Lite Edition (Download at no cost)	Essentials Edition	Pro Venue Edition	Premium Edition	Large Scale Experience Edition
Cameras, projectors, screens, support	Number of cameras	1 webcam¹ (not supplied)	1	1	Unlimited	Unlimited
	Number of projectors	Up to 3 Christie projectors in a horizontal array²	12³	Unlimited ⁴	Unlimited	Unlimited
	Supported screen shapes	Flat only	Flat only	Flat or cylindrical screens	Flat, curved and custom-shaped screens and surfaces, including domes ⁵	Flat, curved and custom-shaped screens and surfaces, including domes, buildings, landmarks and objects ⁵
	Christie Pandoras Box* support		•	•	•	•
Recalibration features	Manual recalibration	•	•	•	•	•
	Automatic recalibration (camera-based)			•	•	•
	Automatic recalibration (screen markers)				•	•
	Christie Guardian		Optional	Optional		
	Christie Mystique Operate		•	•	•	•
Content layout modes	Wallpaper (basic)	•	•	•	•	•
	Wallpaper (advanced)			•	•	•
	Fields of view				•	•
	Fields of view (collimated)				•	•
	Projector centric					•
	UV map					•
Additional features	Automated color and brightness uniformity ^{6,7}		•	•		
	Background compensation ⁶		•	•		
	Alignment for surfaces with fixed markings such as sports playing surfaces or stages			•		
	Alignment for 3D projection mapping					•
	Rear-projection support		•	•	•	•
	Dual-screen mode					•

requires Mystique Version 2.5 or greater and a single, color camera. Supported projectors: Boxer 4K30, Mirage 304K, Griffyn 4K32-RGB, IK40-RGB, Mirage 4K40-RGB, Mirage SST, and Mirage SST-6P e results will be limited by the lowest performing projector in the array.

SUPPORTED SCREEN TYPES

Christie® Mystique™ works with screens and surfaces of all shapes and sizes.



▲ Example of a flat screen

Example of a dome. Photo courtesy of Great Lakes Science Center



▲ Example of projection mapping onto an object

Flat and cylindrical screens

For flat and cylindrical screens and surfaces, Christie Mystique Essentials and Pro Venue Editions provide easy-to-deploy, single-camera solutions to quickly warp, blend and stack projectors. With Mystique Lite and an inexpensive supported webcam, you can warp and blend up to 3 Christie projectors in a horizontal array on flat screens or surfaces.

Complex screens and dome theaters

Christie Mystique Premium and Large Scale Experience (LSE) Editions are ideal for complex and smooth screen shapes, including wave shapes, domes, or toroidal screens. Using integrated primitive screen shapes or imported 3D models of your screen shape, Christie Mystique can support the most complex projection layout, with any number of projectors.

Buildings, landmarks, objects and other surfaces

Christie Mystique LSE Edition provides automatic, multi-camera-based recalibration for 3D projection mapping without the need for marker points. This reduces complexity and costs by saving hours of labor-intensive manual alignment and blending. LSE Edition also automatically corrects for projection drift ensuring visual quality stays optimized. A robust tool, LSE Edition is indispensable for inexperienced and highly-skilled projectionists alike.

CAMERA SELECTION

Christie Mystique¹ offers a variety of cameras and lenses which are pre-calibrated as a pair to ensure maximum image quality.

The number of cameras depends on both:

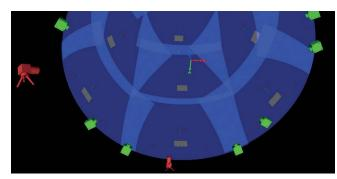
- > Where they can be placed in relation to your projection surface
- > The resolution of the screen in relation to the camera

You can use the Christie Mystique camera calculator to estimate if a single camera and lens combination is sufficient for your screen.

Christie can help you design a layout that works for multi-camera systems.



▲ Example of a single-camera configuration

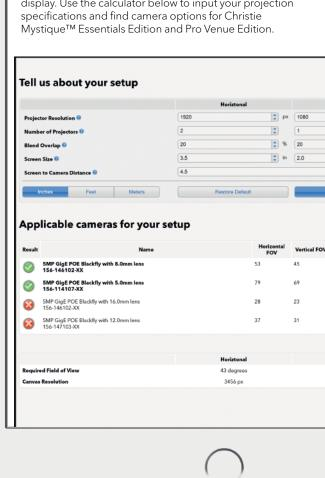


▲ Example of a complex, three-camera configuration


Mystique camera calculator Align content across multiple 3DLP® and HS Series 1DLP

projectors in a fraction of the time it takes to achieve the same results manually.

The software works in conjunction with Christie Twist $^{\mathsf{TM}}$ to warp and blend projected content seamlessly in a single display. Use the calculator below to input your projection specifications and find camera options for Christie



↑ https://www.christiedigital.com/help-center/tools-andcalculators/mystique-camera-calculator/



RE-CALIBRATION FEATURES

Manual recalibration

Recalibration is applied by manually adjusting screen points within the Christie® Mystique™ software and running the calibration process. Typically, this involves repositioning the corner and curvature points within the camera image.

Automatic recalibration (screen markers)

Screen marker recalibration is typically required for systems using multiple cameras or complex screens. You can realign a system with a single click. It requires embedding a series of LED or laser marker reference points around the projection surface. The marker reference points help against slight movements of projector or cameras.

Automatic recalibration (camera-based)

Camera-based automatic recalibration is ideal for single-camera, flat screen applications which do not require screen markers. You can realign the system with a single click and automatically adjust for slight movements of the projectors or camera.

Christie Guardian

Christie Guardian constantly monitors a blended projection system for any misalignment. If Guardian detects a misalignment, it automatically calibrates the image in real-time, quickly, invisibly, and without interruption. Because Guardian eliminates the need for visible structured light patterns, audiences are unaware of any problem. Unique to Christie, Guardian is supported by Christie D4K40-RGB, Griffyn 4K32-RGB, Boxer 4K30, Boxer 4K20, Crimson Series, Mirage 304K, Mirage 4K40-RGB, Mirage SST and Mirage SST-6P projectors.

Christie Mystique Operate

Christie Mystique Operate provides a simple, browserbased experience for initiating a camera-based or screen marker recalibration run. It supports a REST API, which allows third-party applications to trigger the recalibration process.

 Projection mapping the Lower Mississippi River Model at Louisiana State University helps the Coastal Protection Restoration Authority communicate what's at stake in what experts call the Coastal Crisis.

Photo courtesy of Louisiana State University Center for River Studies Partners: Interstate Electronic Systems and Theatrical Concepts, Inc. With 20 projectors displaying one seamless image, the river model is a perfect application for Mystique. "It was the easiest part of the installation. It was perfect. I cannot say one bad thing about it."

Mike Rideau, Managing Partner, Operations, Interstate Electronic Systems

Christie Mystique | 08

CONTENT LAYOUT MODES

Wallpaper (basic)

Ideal for systems using a matrix projection layout, this mode is used for simple projection set-ups with a common overlap between each section and will support stacked projection systems. Users must provide a horizontal and/or vertical blend overlap expressed as a percentage or as pixels.

Wallpaper (advanced)

Designed for complex blended or stacked display types. Typically used for flat or curved (single axis) displays. For each content channel, the user provides left, right, top and bottom channel extents.

Fields of view

This is an advanced projective layout mode used in simulation of other real-time content solutions, where content is rendered from a single eye-point. Content channels are defined by providing the frustrum details (yaw, pitch, roll and field of view settings) along with the eye-point. It can accommodate complex projection layouts with irregular overlaps and other features.

Fields of view (collimated)

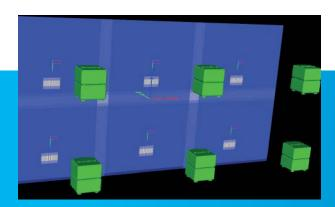
Fields of view (collimated) mode is primarily used in simulation scenarios where the user is looking at a spherical mirror showing a reflected image of the display. Content channels are defined by providing the frustrum details along with the eye-point. The system defines the placement and size of the mirror.

Projector centric


This mode is ideal for projection scenarios where content is pre-rendered based on the planned position of each projector channel. It can minimize the amount of warping applied to each channel on subsequent alignment runs. Christie Mystique can apply small warp adjustments to account for discrepancies between the planned projector position and the actual projector position. Projector centric mode is often used with theme park dark rides.

UV map layout

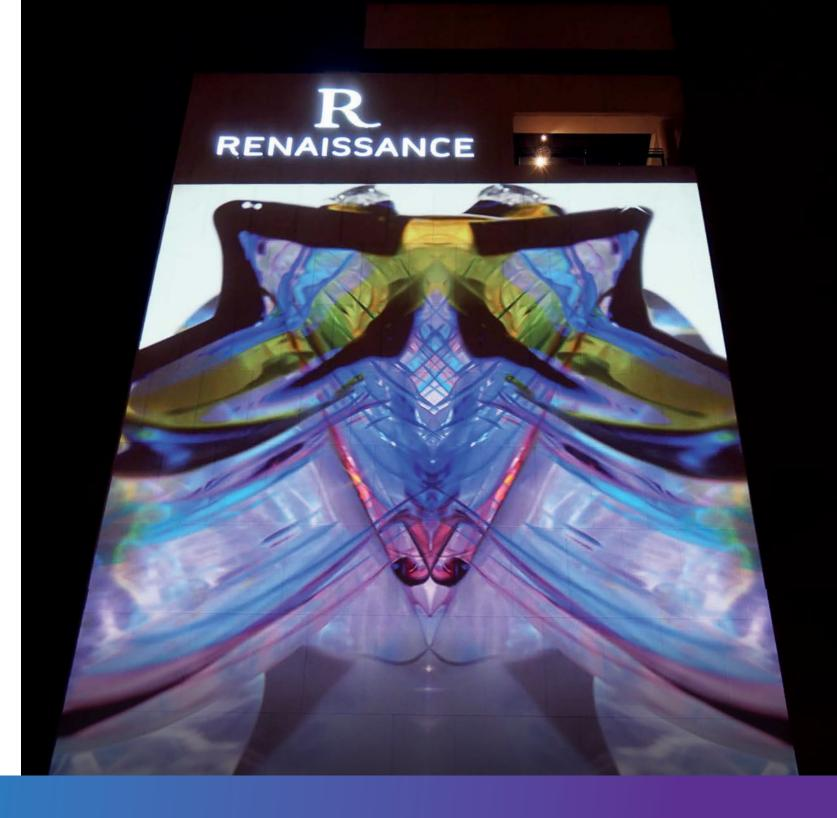
Use this feature for 3D projection mapping when a 2D image needs to be projected to a 3D model's surface to act as a texture map. UV map layout mode is only available for Mystique LSE Edition.



 Example of wallpaper (basic) mode on 2 high x 3 wide double-stacked projection array



Example of a wallpaper (advanced) layout



Renaissance Toledo Downtown in Ohio delights tourists and residents
alike with a dazzling permanent projection mapped public art installation
on the hotel's façade entitled Mindblown Toledo.

Photo courtesy of Integrated Visions Productions
Partners: Integrated Visions Productions and Atlanta Soundworks, Inc.

09 | Christie Mystique | **10**



PRODUCT COMPATIBILITY

Christie projectors

With a broad choice of compatible projectors, it's possible to specify a Christie® Mystique™ solution for a widevariety of applications and budgets. The following Christie projectors support Mystique:

Products	Models			
Inspire Series	› All models			
HS Series	› All models with Christie Twist $^{\text{TM}}$			
Boxer Series	› Boxer 4K30 and 4K20			
4K40-RGB models	D4K40-RGBMirage 4K40-RGB			
Eclipse	› Christie Eclipse			
Griffyn Series	› Griffyn 4K32-RGB			
Crimson Series	› Crimson HD31 and WU31			
Mirage Series	Mirage SST, SST-6P, 4K40-RGB, 304K			

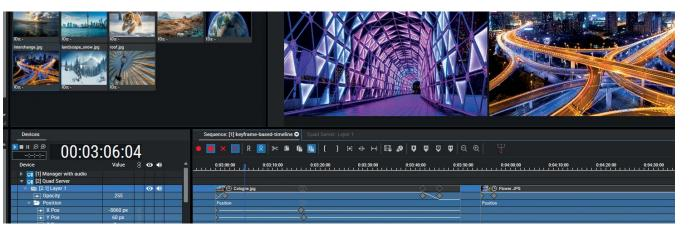
Christie Pandoras Box

Mystique² integrates directly with Pandoras Box Version 6 and higher, enabling automated camera-based alignment and calibration for large-scale projections, regardless of the projector you use.

Mystique provides fast, repeatable camera-based alignment for any multi-projector scenario when you use Pandoras Box as a media server.

- The optional Christie Guardian feature is not supported by Christie Pandoras Box
- > Stacked projection systems require a dedicated Christie Pandoras Box output
-) Blend quality depends on projector quality and cannot be guaranteed for non-Christie





↑ Christie Pandoras Box Version 8 interface

² Mystique Lite is not supported through Christie Pandoras Box.

ADDITIONAL FEATURES

Christie® Mystique™ provides the ultimate level of control for the most demanding multi-projector systems.

Dual-screen mode

Ideal when content is pre-rendered to a single model and displayed across multiple screens or venues. Dual-screen mode, working in conjunction with projector-centric layout mode, allows you to define two screen models. Using both models, Christie Mystique attempts to correct for error in the physical model by mapping content to the intended location.

Rear projection support

Christie Mystique supports configurations using a rear projection screen, where cameras are often positioned in front of the screen. If cameras are placed behind a rear projection screen, results are dependent on the screen material producing an expected image on the rear side of the screen, and extra steps may be required.

Alignment for 3D projection mapping


Users benefit from one-touch, automatic, camera-based, multi-projector alignment and blending on 3D surfaces such as buildings, landmarks and objects. With a single click, you can detect any changes in projector or camera position and automatically correct the blended image. This feature uses markerless calibration for 3D projection mapping, eliminating the time-consuming and often costly need for screen or object markers.

Alignment for surfaces with fixed markings


This feature is ideal for applications such as live stage performances and court or arena projection mapping. Content aligns to a surface with known, measured markings. You can define screen shape and aspect ratio by importing an image that represents the projection surface. That image is then overlaid into the correct location on top of the camera image. This is helpful where content must align to markings or when screen corners are not easily identifiable, such as a hockey rink, where face-off circles can be used as alignment points.



▲ Lotte World in South Korea uses Mystique to align 3 Christie D4K40-RGB projectors for the 3D multimedia projection mapping show on their iconic Magic Castle. Photo courtesy of d'strict.



↑ Playing surface alignment projection system **before** alignment



↑ Playing surface alignment projection system after alignment

IMPROVE OVERALL IMAGE FIDELITY AND **UNIFORMITY**

In addition to guick and easy alignment and warping, Mystigue Essentials and Pro Venue Editions offer 2 features that help improve overall image fidelity and uniformity.

Automated color and brightness uniformity¹

At the click of a mouse, you can adjust color and brightness uniformity across projectors in multi-projector blended arrays to display one seamless image², ensure a quality audience experience and save time when setting up your display.




Without correction



With **Automated** color and brightness uniformity

Background compensation¹

Need to project on a less-than-ideal background? Using a color camera to detect large contrast differences on your screen or projection surface, Mystique makes automatic adjustments to compensate for visual imperfections such as smudges, dirt or other surface anomalies to provide a more uniform projected image and maintain image fidelity.



Background

Uncorrected

13 | Christie Mystique Christie Mystique | 14

Requires Mystique Version 2.5 or greater and a single color camera. Supported projectors: Christie Boxer 4K30, Mirage 304K, Griffyn 4K32-RGB D4K40-RGB, Mirage 4K40-RGB, Mirage SST, and Mirage SST-6P.



For the most current specification information, please visit christiedigital.com

Copyright 2021 Christie Digital Systems USA, Inc. All rights reserved. All brand names and product names are trademarks, registered trademarks or tradenames of their respective holders. "Christie" is a trademark of Christie Digital Systems USA, Inc., registered in the United States of America and other countries. DLP* and the DLP logo are registered trademarks of Texas Instruments. Performance specifications are typical. Due to constant research, specifications are subject to change without notice. CD2109_Christie Mystique_Software Brochure_July-21_EN



