
FLEA-BOO[®] series THE ULTIMATE MONITOR FIXATIONS

The Audipack Flex-800[®] series,

a range of products that offers perfect solutions for Broadcast, AV and CCTV installations.



Let us inspire you.....



Flexible, modular NEW and Innovative!



- Fast and easy installation
- Quick flat panel installation and removal
- Flexible with many components
- Compatible with 700, 800 and 900 series

FLEX-800[®], the ultimate monitor fixation

Audipack introduces "the ultimate FLEX-800[®] solution for flat screens" for all possible configurations.

The impossible becomes an easy task with the new FLEX-800[®] series. The FLEX-800[®] series offers flexible mounting solutions for flat screens on floor stands, trolleys, wall mounts, ceiling mounts etc.

Due to the flexibility of the FLEX-800[®] system, you can build any desired configuration. From a simple 2x1 to 7x3 configurations. Choose from the various components and the installation is a matter of minutes.

The unique feature of this product is the comprehensive suite of components which also are compatible with the Audipack 700, 800 and 900 series floor stands.

Wall fixations, stand-alone units in broadcast studio's, multiviewers or CCTV rooms. The system is ideal for permanent installation, but also for rental.

Modular and flexible; that's what FLEX-800 $^{\otimes}$ series means to you.

	Ref.	FLEX-1800-XXXX
	Dimensions	W 120 x D 60 x L custom
	Length in mm	1500 - 2000 mm
	Ref.	FLEX-1801-XXXX
	Dimensions	W 120 x D 60 x L custom
-	Length in mm	2001 - 2500 mm
F	Ref.	FLEX-1802-XXXX
S-F	Dimensions	W 120 x D 60 x L custom
	Length in mm	2501 - 3000 mm
	Ref.	FLEX-1803-XXXX
uding 2 cable clips	Dimensions	W 120 x D 60 x L custom Length
5 per meter	in mm	3001 - 6000 mm

FLEX-800[®] MOUNTING BARS

FLEX-800[®] SERIES

FLEX-800 [®] conn	ECTION SET FOR M	OUNTING BARS	
	Ref.	FLEX-1810	
• • • • •	Connect multiple m	ounting bars to get the desired length.	
FI FY-800® END	ADS FOD MOUNT		


	Ref.	FLEX-1812	
o •••	Set of 2 black end	caps for a neat finish of the ends of the mounting bar.	
·			

FLEX-800[®] MOUNTING ARMS TO CONNECT TO MOUNTING BARS

h b			
	Ref.	391817	
i i i	Dimensions in mm	H 338 x W 39 x D 50	
Ĭ.	Mounting interface	VESA 200	Max
			30
la la	Set of 2 brackets. Direct inst	allation on FLEX mounting bar	
A A	Ref.	391818	
	Dimensions in mm	H 305 x W 39 x D 50	
	Mounting interface	VESA 200	Max
	Tilt adjustment		30
	Set of 2 brackets. Direct inst	allation on FLEX mounting bar	
b b	Ref.	391819	
	Dimensions in mm	H 520 x W 40 x D 50	
	Mounting interface	VESA 200 - 500	Max
l l			50
	Set of 2 brackets. Direct inst	allation on FLEX mounting bar	
1 A 1			
ļ ļ			
1 1	Ref.	391820	
	Dimensions in mm	H 520 x W 50 x D 75	
	Mounting interface	VESA 200 - 500	Max
	Tilt adjustment in degrees	0 - 30 °	50
E I			
3	Set of 2 brackets. Direct inst	tallation on FLEX mounting bar	
		201021	
1 1	Ref.	391821	
	Dimensions in mm	H 620 x W 39 x D 50	
	Mounting interface	VESA 300 - 600	
	Sat of 2 brackate. Direct inst	allation on FLEX mounting bar	
	Set of 2 brackets. Direct inst	allation on FLEX mounting bar	
	2		

Ref.	FLEX-1840	
Dimensions	H 250 x W 250 x D 70	
Tilt adjustment	0 - 5- 10 °	Max. 100
Ref.	FLEX-1841	
Dimensions	H 250 x W 250 x D 70	
Fixed mount		Max. 100

__ __ _ _ _ _



n	Ref.	FLEX-800-1000	
	Length in mm	1000	
	Ref.	FLEX-800-1500	
	Length in mm	1500	
	Ref.	FLEX-800-XXXX	
	Length in mm	custom	N
	* Max load at symmetri	c load, see load diagramm for more options	
	Order example for 23	300 mm: FLEX-800-2300	
	Optional	CFR-800 Ceiling finishing ring	

FLEX-800 [®] CEILING	моинт - 900 со	DLUMN	
	Ref.	FLEX-900-1000	
	Length in mm	1000	Max. 85
	Ref.	FLEX-900-1500	
	Length in mm	1500	Max 85
	Ref.	FLEX-900-XXXX	
	Length in mm	custom	Max. 85
	* Max load at symmetri	c load, see load diagramm for more options	
UU I	Order example for 23	00 mm: FLEX-900-2300	
	Optional	CFR-900 Ceiling finishing ring	

FLEX-800[®] SERIES




Ref.	FLEX-908-2250	FLEX-908-2750	
Dimensions in mm	W 900 x D 560 x H 2250	W 900 x D 560 x H 2750	
Ref.	FLEX-943-2250	FLEX-943-2750	
Dimensions in mm	W 900 x D 700 x H 2250	W 900 x D 700 x H 2750	
Floor stand on whe	els		
Ref.	FLEX-984-2250	FLEX-984-2750	
Dimensions in mm	W 900 x D 700 x H 2250	W 900 x D 700 x H 2750	

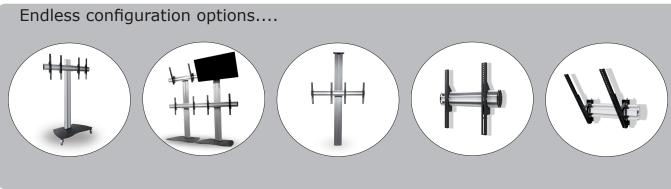
Optional: **FLEX-800QR** to convert floor stand into a dividable Quick Release floor stand.



ACCESSORIES



- www.audipack.com -



Order example:

Videowall floor stand 4x4 55" (W 1390 mm)

2 x floor stands FLEX-943-2700

Optional 2 x FLEX-800QR

4 x connector 900 series FLEX-1827 2 x mounting bar FLEX-1802-2780

2 x set end caps FLEX-1812

2 x set adjustable mounting arms 391820 2 x set mounting arms 391819



Order example:

Mobile display 2x1 42" (W 972 mm)

1 x floor stands FLEX-984-2750

Optional 1 x FLEX-800QR

1 x connector 900 series FLEX-1827 1 x mounting bar FLEX-1800-1900 1 x set end caps FLEX-1812

2 x set mounting arms 391819

Order example:

Videowall 3x1 42" (W 972 mm)

2 x wall mount FLEX-1840

1 x mounting bar FLEX-1802-2900 1 x set end caps FLEX-1812

6 x set mounting arms 391819



AP/FLEX-800/EN/March/2017



Industriestraat 2 NL-2751 GT Moerkapelle The Netherlands Tel. +31795931671 Fax +31795933115 audipack@audipack.com www.audipack.com Your Audipack[®] dealer: